

Technical Bulletin

November 2023 TSB-VSA-VES-112023-01




FITTING INSTRUCTIONS

ReStart


Applications

All models with ReStart system

REMOVAL STEPS



1. Remove the negative battery cable and the battery sensor connector.




2. Disassemble the power terminal nut.












3. Pull out the power cable from the ReStart.



Step 4

4. Disassemble the ReStart bolts.



5. Pull out the ReStart out of the engine.

6. the installation process is versus the removal steps.



