


Technical Bulletin


February 2023 - TSB-VSA-BRA-022023-03

FITTING INSTRUCTIONS Brakes

All models


Front brake pad replacement





1. Remove the front tire then release the brake hose bracket from the strut.

2. Loosen the caliper bolt then pull down the caliper body.



3. Remove the brake pads and the upper and lower return springs



Website valeoservice.us/en-us




Technical Assistance 1-888-718-2536






Technical Bulletin




4. Return the caliper piston by using the required SST, after that install the brake hose.



Step 5



Step 6



Install the springs and the brake 5. pads.

Install the brake hose. 6.

Assemble the caliper and fasten 7. the bolt.





